

AVerMedia Corporate Profile

By
Moses Lee

AVerMedia Group Overview

Founded in 1990, Specializing in Designing, Manufacturing and Marketing of Multimedia Entertainment(MPD), Presentation(PPD) and Digital Surveillance Products(NVD).

☐ Annual Turnover (2008) : US\$ 148.1 Million

☐ Consecutive profitable years : 18 years Plus

☐ Employees (AVerMedia Group) : 1174

□ RD Engineers (AVerMedia Group) : 346

☐ Branding / ODM : 70% / 30%

AVerMedia Group includes AVerMedia Technologies Inc., AVerMedia Information Inc., and all of the oversea affiliates.

Updated on Jan. 2009
Exchange Rate: 1:33 (US\$:NT\$)

圆刷 AVerMedia









2008 CES Innovations Design & Engineering Award









AVerTV Hybrid NanoExpress

AVerTV Hybrid Volar MAX

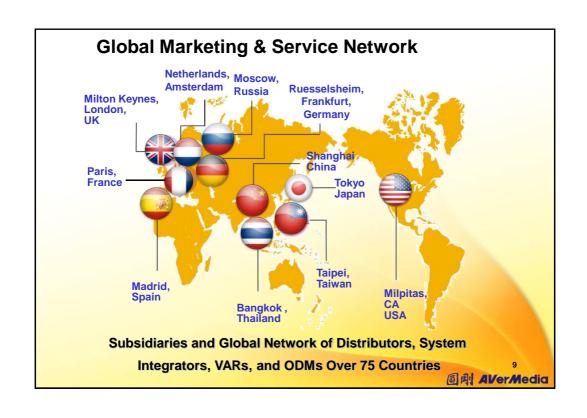
AVerTV Hybrid Volar MAX and AVerTV Hybrid NanoExpress were both selected as CES 2008 Innovations Design and Engineering Award Winner in the Video Accessories category. Each year, CES Innovations award winning products have been served as benchmark for the latest and most advanced in consumer technologies, showcasing the latest design and engineering innovations.

圆刷 AVerMedia

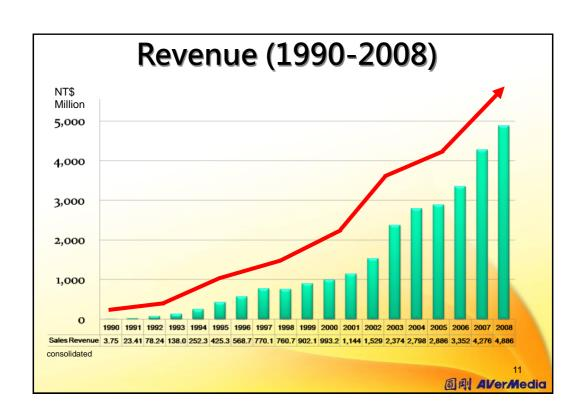


2009	2008	2007	Medium-Sized Enterprises
1	1	1	Sinyi Realty Inc.
2	2	2	Everlight Chemical Industrial
3	3	4	Hiwin Technologies
4	-	-	ZyXEL Communications Corp.
5	10	-	PLANET Technology Corporation.
6	-	-	Phoenix Precision Technology Corporation
7	4	24	Advantech Co.
8	5	10	AVerMedia Technologies
9	-	-	ATEN International Co., Ltd.
10	8	-	Makalot Industrial

AVerMedia is ranked Taiwan's Top 50 Corporate Citizens for three years by CommonWealth Magazine.







Amount : US\$ k	2008-☆		2007		YoY %
Net Sales	152,736	100 %	133,649	100 %	14 %
COGS	(81,364)	(53)%	(71,121)	(53)%	14 %
GP	71,373	47 %	62,528	47 %	14 %
Operating Expense	(48,257)	(32)%	(35,375)	(26)%	36 %
Operating Income	23,116	15 %	27,153	20 %	(15)%
Net Non-op Items	2,806	2 %	1,645	1 %	
Income before Tax	25,922	17 %	28,799	22 %	(10)%
Income Tax Exp. (Ben.)	2,758	2 %	(434)	(0)%	
Net Income	23,164	15 %	29,384	22 %	(21)%
Fully Diluted EPS(NT\$)	3.40		4.77		(29)%
Pre-Tax Net Income before [a. Ex-rate loss; b. Staffs' bonus and remuneration to the Board members c. Retirement fund paid-up]	31,226	20 %	28,299	21 %	10 %

2008 Annual Financial Results

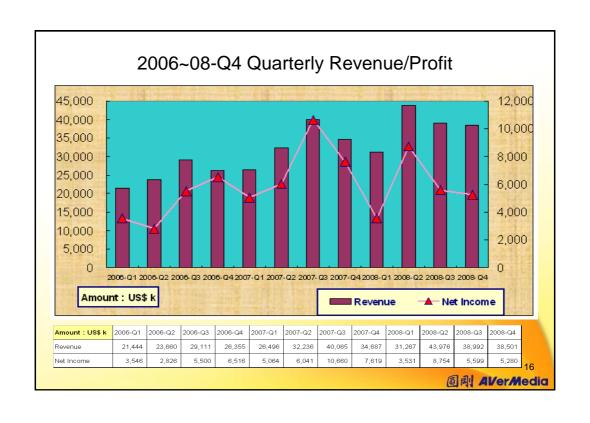
Amount : US\$ k	2008-7	2008-☆ 152,736 100 %		2007		2006	
Net Sales	152,736			133,649 100 %		100 %	
COGS	(81,364)	(53)%	(71,121)	(53)%	(58,874)	(56)%	
GP	71,373	47 %	62,528	47 %	45,898	44 %	
Operating Expense	(48,257)	(32)%	(35,375)	(26)%	(29,965)	(29)%	
Operating Income	23,116	15 %	27,153	20 %	15,934	15 %	
Net Non-op Items	2,806	2 %	1,645	1 %	1,603	2 %	
Income before Tax	25,922	17 %	28,799	22 %	17,537	17 %	
Income Tax	2,758	2 %	(434)	(0)%	185_	0 %	
Net Income	23,164	15 %	29,384	22 %	17,351	17 %	
Fully Diluted EPS(NT\$)	3.40	-	4.77		3.04		
Sales Grew	14 %		28 %		16 %		
EPS Grew	(29)%		57 %		1 %		

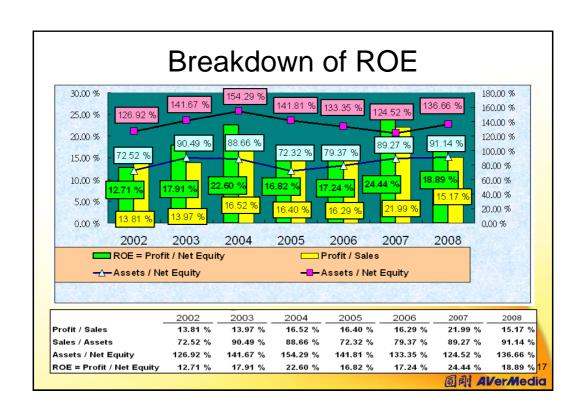
Balance sheet highlights

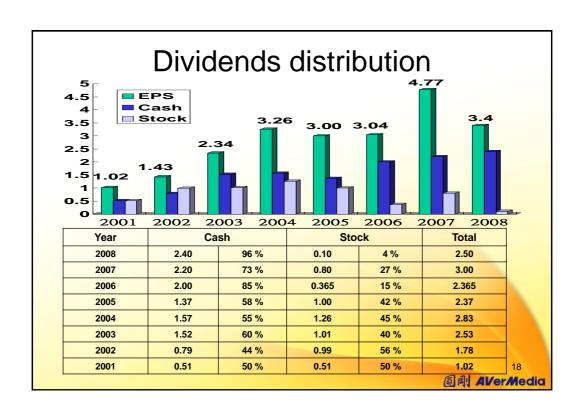
Amount : US\$ k	2008-7	\ \ \	200	7	2006	
Cash & Equivalent	75,324	45 %	61,680	41 %	54,601	41 %
Accounts Receivable	19,545	12 %	17,849	12 %	16,920	13 %
Inventory	17,553	10 %	20,549	14 %	13,573	10 %
Fixed Assets	40,898	24 %	29,523	20 %	28,434	21 %
Total Assets	167,592	100 %	149,713	100 %	133,979	100 %
Liabilities	44,956	27 %	29,484	20 %	34,788	26 %
Equities	122,637	73 %	120,228	80 %	99,192	74 %
☆Y2008's consolidate	d annual resu	ts, except	the bottom li	ne, are bef	ore CPA's aud	it
					圓剛」	4VerMe

圆刷 AVerMedia

	2008-☆	2007	2006	2005
ROE	18.89 %	24.31 %	17.24 %	16.82 %
ROA	13.82 %	19.53 %	12.93 %	11.86 %
AR Turnover	47 days	56 days	57 days	60 days
Inventory Turnover	79 days	107 days	86 days	79 days
Debt ratio	26.82 %	20.33 %	25.96 %	29.48 %
ჯY2008's consolidated	l annual results, ex	cept the bottom	line,	







Product Portfolio

♣ Multimedia Product

- Watch TV on NB solution
- Analog TV Tuner
- Hybrid TV Tuner
- Digital TV Tuner
- Digital Home Solution (ViiV, MCE & Vista)
- External TV Tuner Box

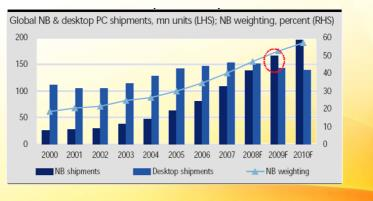
Presentation Product

- Document Camera
- Network Video Product
 - Digital Video Surveillance

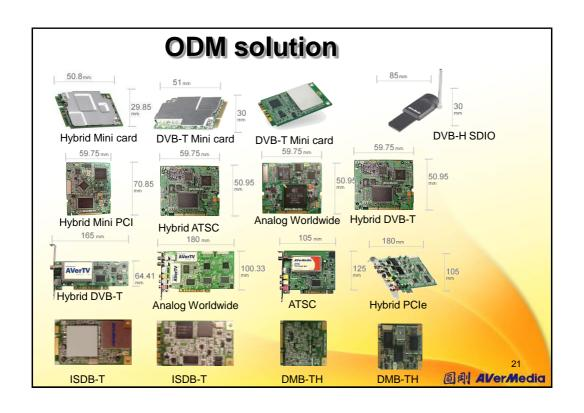
19 圓刷 AVerMedia

External marketing trend

- Multimedia Products
 - Strong demand in Notebook PCs: annual demand of around 140 million sets (less than 2% of attachment rate of TV Tuner in Notebook PCs except Japan)



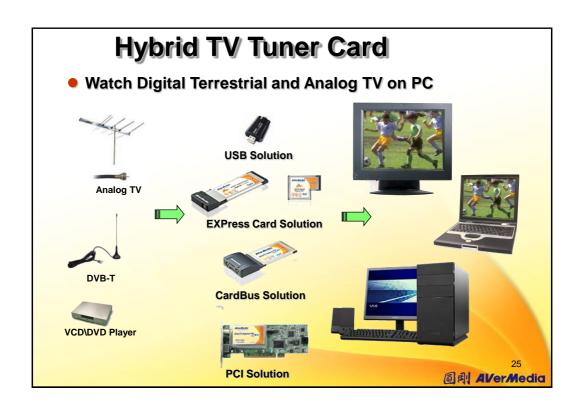
圓剛 AVerMedia

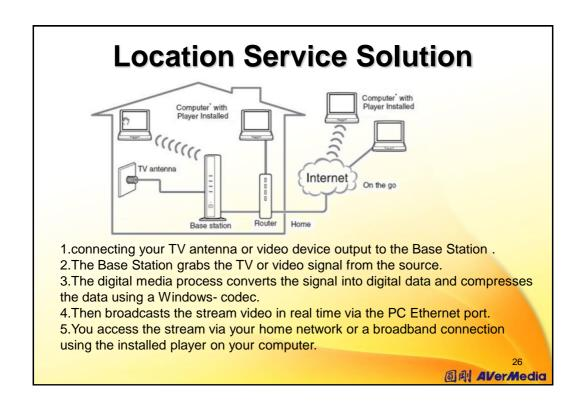




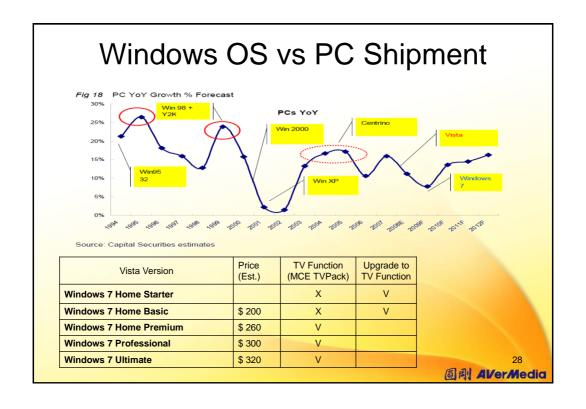




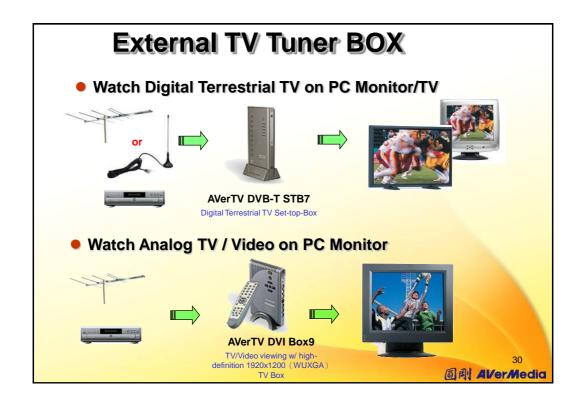






















- · A huge market potential with double digit annual growth rate
- · Vision:
 - · Long-term:

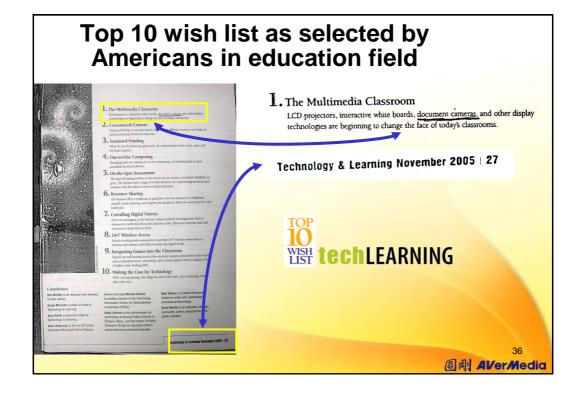
Equip every classroom a document camera

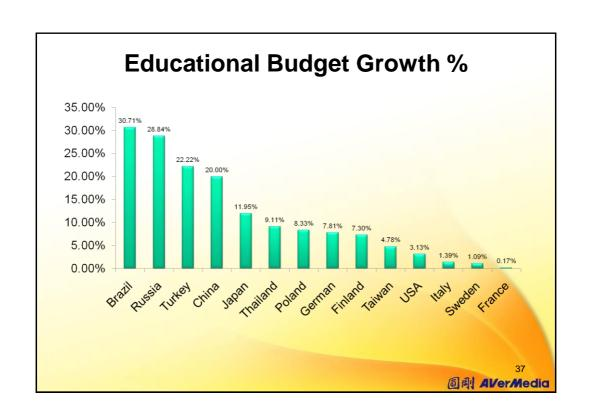
- Singapore: classroom attached rate around 90%
- · Short-term:

Build up at least one multi-media classroom in every school with a document camera





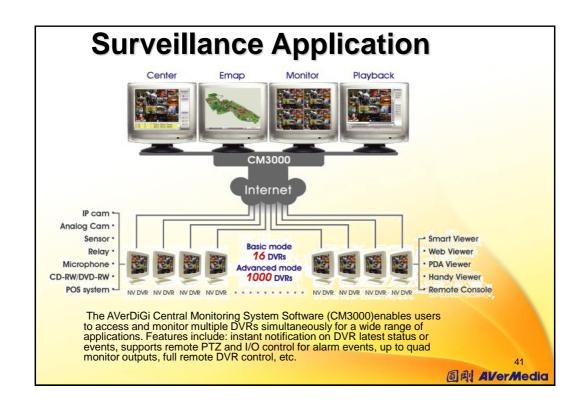




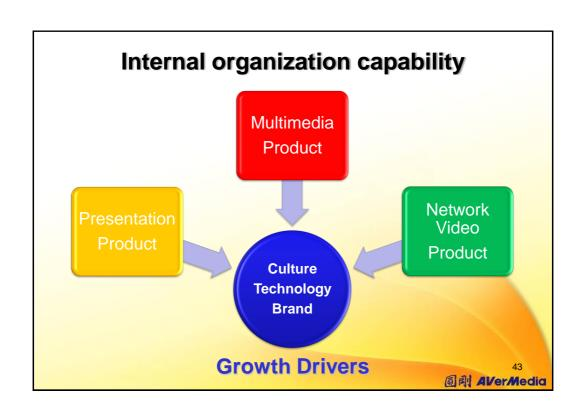














Technology

 Video conversion between analog and digital Culture Technology Brand

- Leading technology for TV tuners in the field of Notebook PCs
- Patents: 135 of patents being granted, 242 of patents application in the process
- Product awards

45 圓剛 **AVerMedia**

Brand

• MultiMedia products: Brand premium in certain geographical areas, like Spain, Russia and East Europe etc.



• DoCam: Distinguished as one of the first movers with strong presence in K-12. Education market in the U.S. with brand recognition inherited from the glamour of previous product lines.

6周月 **AV**er**M**edia

Presentation Products Potential market size

- No statistic data investigating the market size of DocCam.
 - Number of schools: the maximum market size can be derived from number of schools. Take USA as an example, there are 90,792 K-12 schools in the US. If we assume each school has 30 to 40 classrooms and each classroom shall install one DocCam, the potential market is 3 M units in total.

47 圓剛 **AV**er**M**edia



